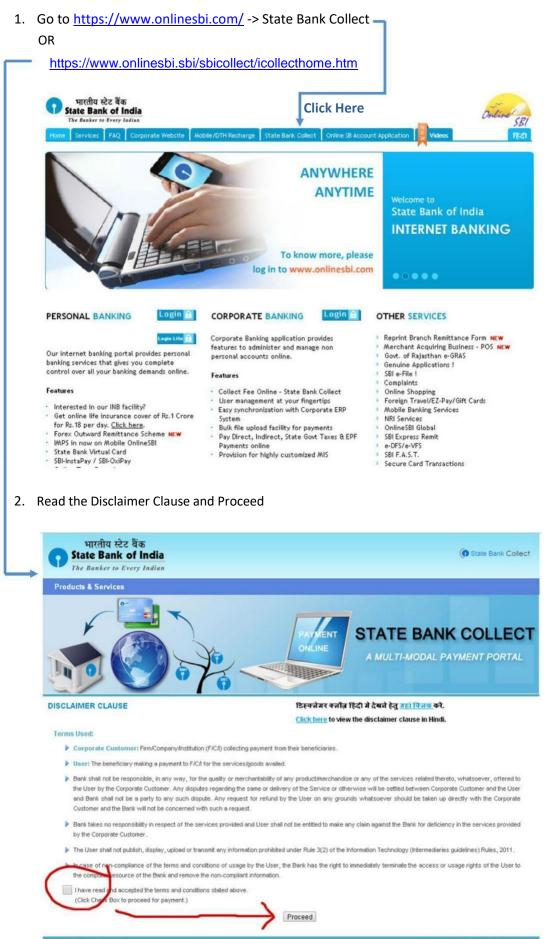
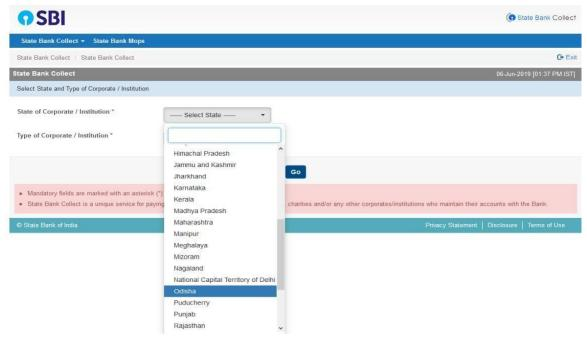
Process to Deposit the Application Fee Online

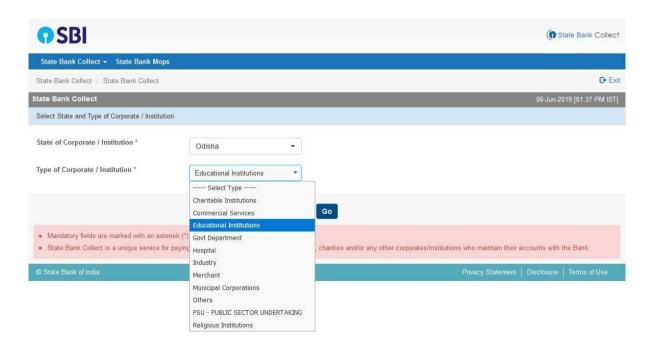


@ Copyright 2013 OnlineSBI

3. Select the State of the Corporate/Institution -> [Odisha]



4. Select the Type of Corporate/Institution -> [Educational Institution] and Click on Go Button to move to the next step.



5. Select Educational Institutions Name -> [**Private Examination Cell,Sambalpur University**] and Click on SubmitButton to move to the next step.

• SBI		State Bank Collect
State Bank Collect - State Bank Mops		
State Bank Collect / State Bank Collect		🕞 Exit
State Bank Collect		14-Aug-2021 [12:00 PM IST]
Select from Educational Institutions		
Educational Institutions Name *	Select Educational Institutions -	
	private examination cell , sambalpur university	
	PRIVATE EXAMINATION CELL , SAMBALPUR UNIVERSITY	
Mandatory fields are marked with an asterisk (*		
© State Bank of India		Privacy Statement Disclosure Terms of Use

6. Select Payment For ->

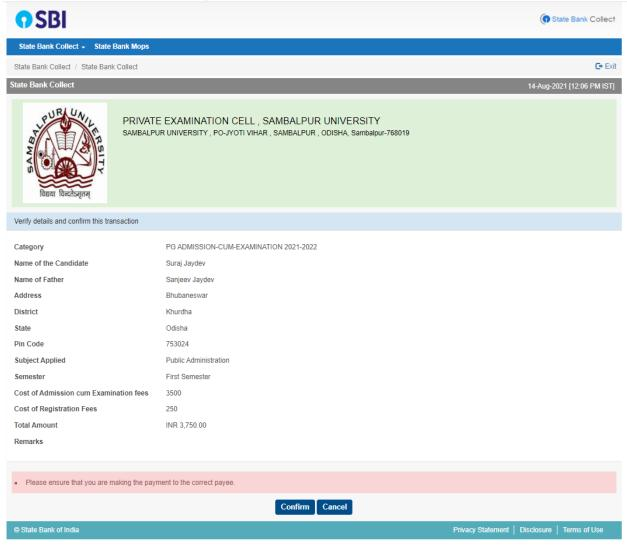
Please select Your Course and Click on Go Button to move to the next step.

• SBI	State Bank Collect
State Bank Collect + State Bank Mops	
State Bank Collect / State Bank Collect	🕒 Exit
State Bank Collect	14-Aug-2021 [12:01 PM IST]
PRIVATE EXAMINATION CELL , SAMBALPUR UNIVERSITY SAMBALPUR UNIVERSITY , PO-JYOTI VIHAR , SAMBALPUR , ODISHA, Sambalpur-768019	
Provide details of payment	
Select Payment Category * Select Category	
Mandatory fields are marked with an asterisk (*) The payment structure document if available will PG ADMISSION-CUM-EXAMINATION 2021-2022 UG ADMISSION-CUM-EXAMINATION 2021-2022	
© State Bank of India Privacy Statement	t Disclosure Terms of Use

7. Provide the Required Details and submit the form (All * marked fields are mandatory) and Click on Submit Button to move to the next step.

O SBI			State Bank Collect		
State Bank Collect 🗸 State Bank Mops					
State Bank Collect / State Bank Collect			C• Exit		
State Bank Collect			14-Aug-2021 [12:02 PM IST]		
	EXAMINATION CELL , SA	AMBALPUR UNIVERSITY SAMBALPUR , ODISHA, Sambalpur-768019			
Provide details of payment					
Select Payment Category * Name of the Candidate * Name of Father * Address * Address * Address District * State * Pin Code * Subject Applied * Semester * Cost of Admission cum Examination fees * Cost of Registration Fees * Remarks • MA/M.Com/MSc for General Category-45					
Please enter your Name, Date of Birth (For Pers This is required to reprint your e-receipt / remittar	onal Banking) / Incorporation (For nce(PAP) form, if the need arises.	r Corporate Banking) & Mobile Number.			
Name * Date Of Birth / Incorporation * Mobile Number * Email Id Enter the text as shown in the image *		# 4D6B2			
		·			
Submit Reset Back					
 Mandatory fields are marked with an asterisk (*) The payment structure document if available will contain detailed instructions about the online payment process. Date specified(if any) should be in the format of 'ddmmyyyy'. Eg., 02082008 For Amount fields, only numbers are allowed and for free text fields (mandatory), following special characters are allowed: . / @ & 					
© State Bank of India			Privacy Statement Disclosure Terms of Use		

8. After submission of form this review form will appear with all your filled data. Verify the details and **confirm** this transaction. If required **cancel** the form and resubmit the form.



9. All the payment modes are having respective bank charges. Choose your convenient option for online payment and proceed to make payment.

STATE BANK COLLECT MULTI OPTION PAYMENT SYSTEM					
Net Banking					
State Bank of India Bank Charges: Rs 11 9 CLICK HERE	Other Bankin Merrett Banking Bank Charges: Rs 17.7 CLICK HERE				
Card Payments					
This payment mode is not available between 23:30 hours IST and 00:30 hours IST					
RuPays Rupy Card Bark Charges Ra 0.0 CLICK HERE Foreign Card Bark Charges - NOTENABLED	Credit Cards Bank Charges - NOT EMBLED	Peppid Card Bank Charges - NOT ENABLED			
Used Polymetric Book	NEFIRIOS Bank Charges - NOT ENABLED	SB Branch Back Charges, Ro 59 0 CLICK HERE			

After making the payment you will receive a 10 digit alphanumeric Reference No.. Please keep the same and go back to <u>https://pec.suniv.ac.in/</u> to start online application submission process. Provide this Reference No. wherever it is asked for SB Collect Ref. No..